UNIVERSITY OF INTERNATIONAL BUISINESS AND ECONOMICS CA' FOSCARI UNIVERSITY OF VENICE

Summer Camp 2017, July 3-7

Welcome to the Ca' Foscari School for International Education!

It is a pleasure to have students from the University of International Business and Economics here in Venice for the Summer Camp in Italy 2017.

DISCOVER VENICE AND ITALY

- 6 hours of lessons: Venice, its History and Architecture, Italian influence in today's world
- Cultural Visits: Gallerie dell'Accademia, Palazzo Ducale
- You also have the chance to visit all City Museums with your Museum Pass: Museo Correr; Museo Archeologico Nazionale; Biblioteca Marciana; Museo del Settecento Veneziano; Casa di Carlo Goldoni; Museo di Palazzo Mocenigo e Centro Studi di Storia del Tessuto e del Costume; Ca' Pesaro, Galleria Internazionale d'Arte Moderna + Museo d'Arte Orientale; Museo del Vetro – Murano; Museo del Merletto – Burano; Museo di Storia Naturale

VENICE: CA' FOSCARI UNIVERSITY

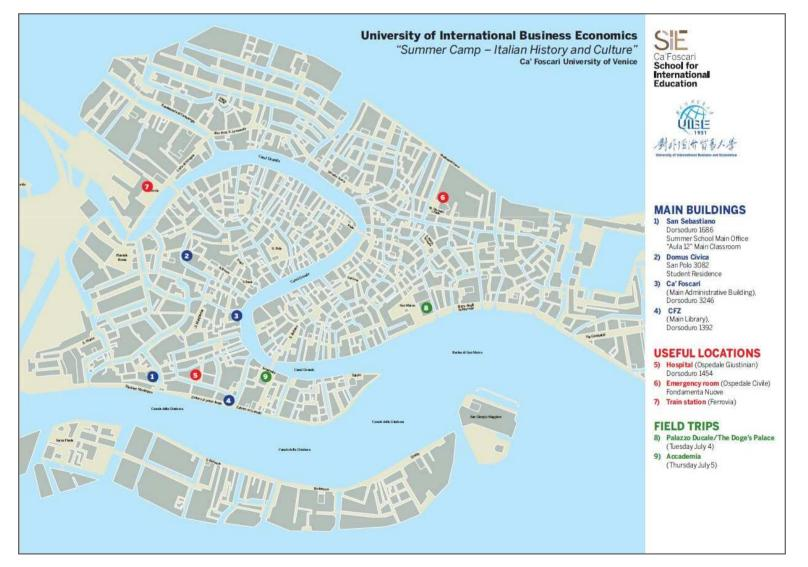
- You have WIFI in all Ca' Foscari buildings
- Use the username and password provided
- Network is "Eduroam"
- You can also use "Venice Connected" with your <u>username@unive.it</u> and password. This is the Venice wifi network but it is not everywhere
- You can use the library at Zattere if you wish you can get a day-pass by providing your details (best to bring your passport for ID)

VENICE: SUMMER CAMP

- Tuesday: The History of Venice + guided visit to Palazzo Ducale
- Wednesday: Art History + guided visit to Gallerie dell'Accademia
- Thursday: Italy's influence in Europe + work on your presentations

Presentations will be held after lunch. Good luck!

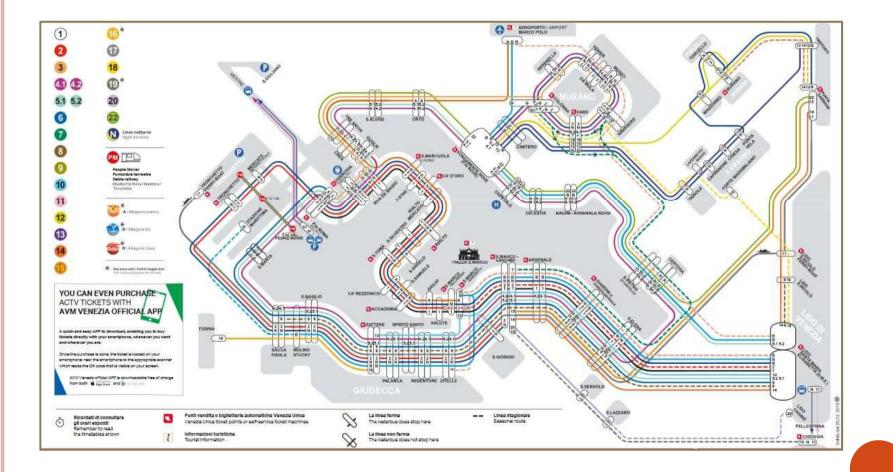
VENICE: OUT AND ABOUT



VENICE: VAPORETTO

- Your pass lasts for 7 days from the time you "activate" it
- You must carry it with you always!
- You can take all "ACTV" transport, to all locations in Venice

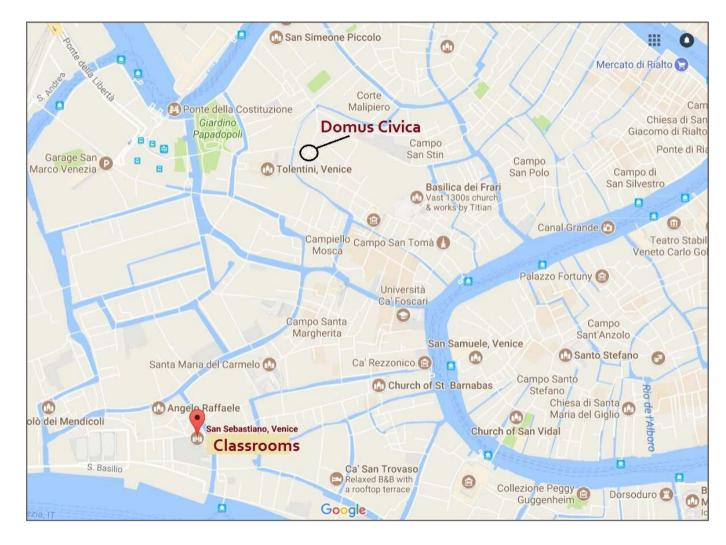
VENICE: VAPORETTO MAP



GETTING TO CLASS

- The easiest way is by walking (15 minutes).
- Alternatively, you can walk to Piazzale Roma (5 minutes) to take the vaporetto boat, line 5.1 from the Train Station water-bus stop "Piazzale Roma E" and take it all the way around to "San Basilio".

GETTING TO CLASS



VENICE: WHERE TO HAVE LUNCH

- There are two bars at the foot of the bridges at San Sebastiano and San Basilio
- At <u>Zattere</u> nearby San Basilio Vaporetto stop you may find "Ae Oche" pizzeria and restaurant, or a small bar called "Chioschetto"
- At <u>Campo Santa Margherita (10 minutes walk from</u> San Sebastiano) you can find many different bars and restaurants.

VENICE: GENERAL ADVICE

- Download 2GIS for maps (much better than Google!)
- Always take water with you as walking up and down bridges is tiring and it is hot!
- Take cash to small restaurants and bars
- Price of a Gondola ride is around EUR 80
- Price of a taxi ride is EUR 60 for a short trip, but can be up to EUR 160 if you want an hour long tour

WHILE IN ITALY

- Cover your shoulders and tops of legs when entering churches (some will have scarfs/shawls to use)
- Try the local cuisine and don't just eat pizza!
- Try to learn a few words of Italian:

SURVIVAL ITALIAN

- o Buongiorno = Good Morning
- o Buonasera = Good Evening
- o Mi scusi = I'm sorry / excuse me
- Per favore = Please
- o Grazie = Thank you
- Prego = You're welcome / Go ahead
- o Uno Due Tre Quattro Cinque (1-2-3-4-5)
- o Quanto costa? = How much does it cost?
- o Posso avere un caffè? = Could I have a coffee?
- o Come posso arrivare a...? = How can I reach ..?
- Dov'è....? = Where is?
- Vai dritto, Gira a Sinistra, Volta a Destra = Go straight on, Turn Left, Turn Right

SiE Ca'Foscari School for International Education



University of International Business and Economics

School for International Education DORSODURO 1686, SAN SEBASTIANO 041 2347086 – summerschool.international@unive.it